## BAKERY WIRE SHELF BRACKET (BWB)

**PAGE 1 OF 1** 

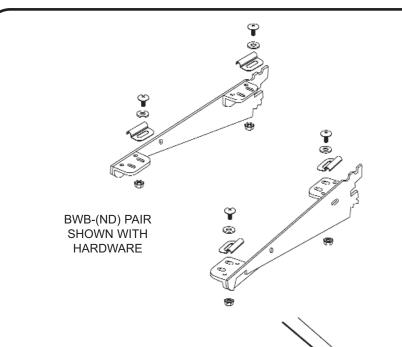
**ASY-024** 

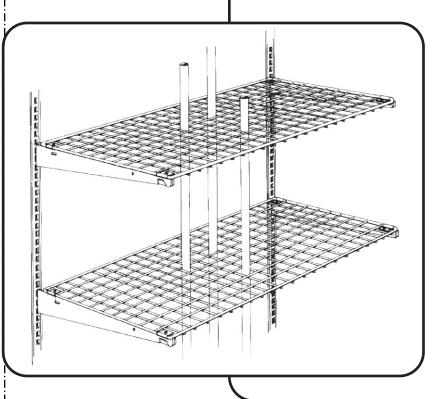
INSTALLATION INSTRUCTIONS

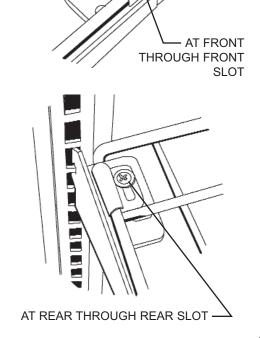
Install brackets in uprights at desired height.

Lay wire grid shelf on brackets.

Each bracket requires (2) wire shelf clips, (2) 8-32 X 1/2 Phillips machine screws, (2) flat washers and (2) nuts. Install hardware as shown. Tighten nuts only finger tight until entire run of shelves is positioned properly.







**REV** 



REV#	ECN#	REVISION	BY	DATE
	AL3553	UPDATED PRODUCTS	AJB	1/6/04

)	REV#	ECN#	REVISION	BY	DATE
١					
l					
J					